Assemblin Q3 2021

Investor presentation, November 4, 2021

EC 36369

Elbil på vei

Mats Johansson

aser

ann-1. acs-mar ares

President and CEO, Assemblin

Philip Carlsson

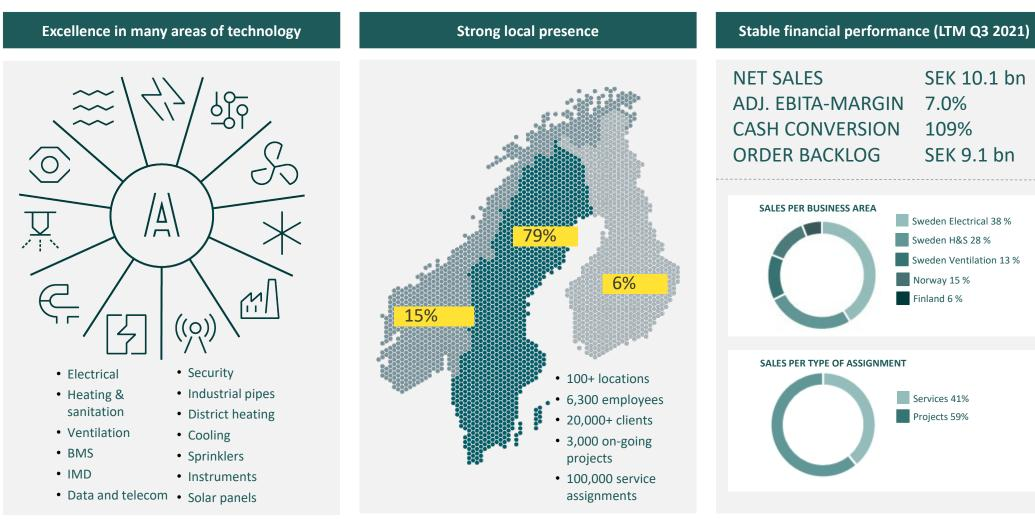
CFO, Assemblin

Assemblin

1011-200,1=1000 205-19

A leading Nordic provider of smart & sustainable technical installation & service solutions








Our successful journey continues



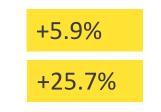


Key highlights Q3 2021: Continued increased profitability and growth in green technology and smart buildings



FINANCIAL HIGHLIGHTS

- Net sales SEK 2,296 m
- Order intake SEK 2,499 m
- Adj EBITA SEK 160 m
- Adj EBITA margin 7.0%
- Cash conversion LTM 109%



+1.7 pp

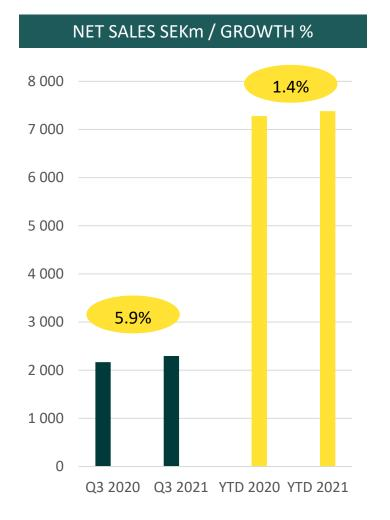
OPERATIONAL HIGHLIGHTS

- Increased profitability with stable cash flow
- Strong order intake and strong order backlog in an improved market
- Seven acquisitions strengthening our green technology and smart building capabilities
 - In total 538 employees and annual sales of SEK 1,144 m
 - Divestment of parts of Finland automation (Assemblin Finland)

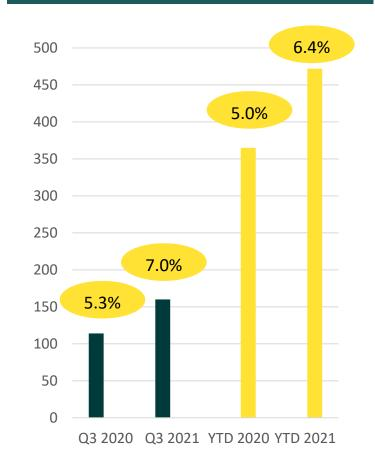




Growth and profitability



ADJ EBITA SEKm / EBITA MARGIN %



COMMENTS

Key highlights in Q3

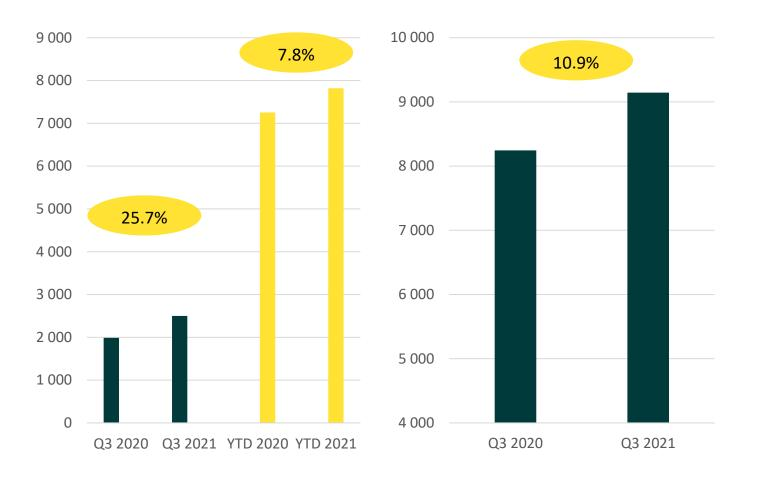
- Positive growth driven by acquisitions
 - -4.4 % organic
 - +10.2 % acquired +0.2 % FX effect
- Share of service assignment increased to 42 (40) per cent
- Continued margin expansion (7.0 per cent)



Order intake and order backlog

ORDER INTAKE SEKm / GROWTH %

ORDER BACKLOG SEKm / GROWTH %



COMMENTS

- Increased order intake in Q3 amounting to 2,495 (1,988) MSEK driven by small- and midsized projects
- Order backlog increased to record high 9,144 (8,245) MSEK





Complementary and strategic acquisitions

ACQUISITIONS Q1

- TIS El in Karlstad (Assemblin Electrical)
- Åby Eltjänst in Norrköping (Assemblin Electrical)
- EA Installationer in Trelleborg (Assemblin Electrical)
- Vantec System (Assemblin H&S)
- NOR Klima T. Svendsen (Assemblin Norway)

IN TOTAL Acquired sales: SEK 200 m

ACQUISITIONS AND DIVESTMENTS Q2

- J. Wretvall Rörservice (Assemblin H&S)
- Hemsedal VVS
 (Assemblin Norway)
- Electrotec Energy (Assemblin Electrical)
- Divestment of Elechtromechanical WS (Assemblin Electrical)

Acquired sales: SEK 155 m

Divested sales: SEK 90 m

IN TOTAL

ACQUISITIONS AND DIVESTMENTS Q3

- Hallingdal Varme Og Sanitaer (Assemblin Norway)
- Suomen Teollisuuskylmä (Assemblin Finland)
- Norrköpings Låsverkstad (Assemblin El)
- Tom Allen Senera (Assemblin Finland)
- Fidelix (Assemblin Finland)
- Säkra Fastigheter (Assemblin El)
- Roslagens Värmemontage (Assemblin VS)
- Divestment of parts of Finland automation (Assemblin Finland)

IN TOTAL Acquired sales: SEK 1,144 m Divested sales: SEK 100 m

IN TOTAL Acquired sales: SEK 70 m

ACQUISTIONS Q4

(SO FAR)

• Eltex Sähkö ja Automaatio Ov

• Grillby & F100

(Finland)

(Assemblin VS)



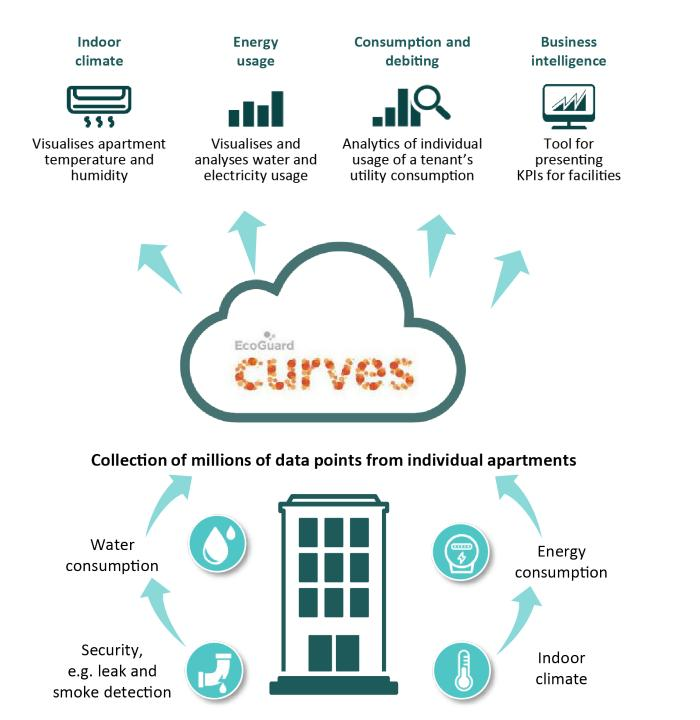


Assemblin is now #1 when it comes to smart building capabilities





31 January 2022



Assemblin

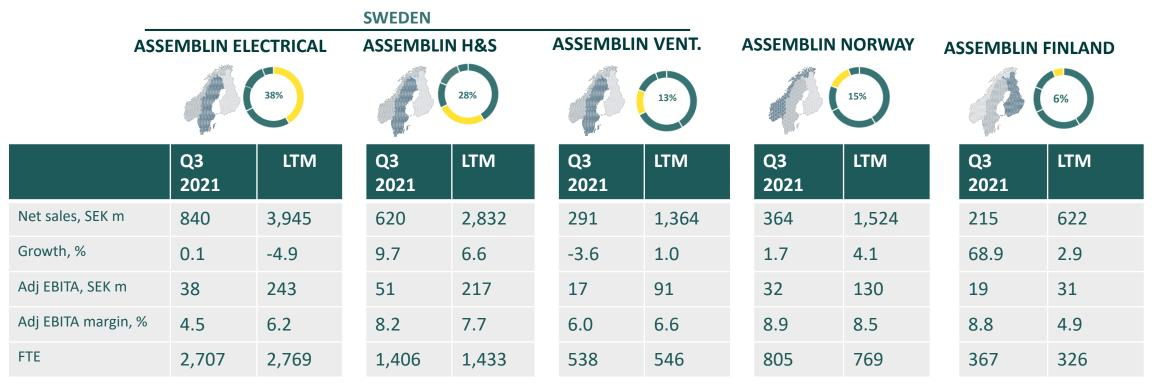


 Δ



Business area development in Q3

Assemblin

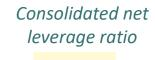


- In Q3 we have seen an improving market across Sweden although lower sales than last year due to unit restructuring (mainly performed Q3-20)
- Significantly we are increasing EBITA in absolute terms and thus driving to our goal of increased margins

An improving market but margins not reaching quite as high as Q3-2020 A significant positive impact from acquisitions but also a stronger underlying business

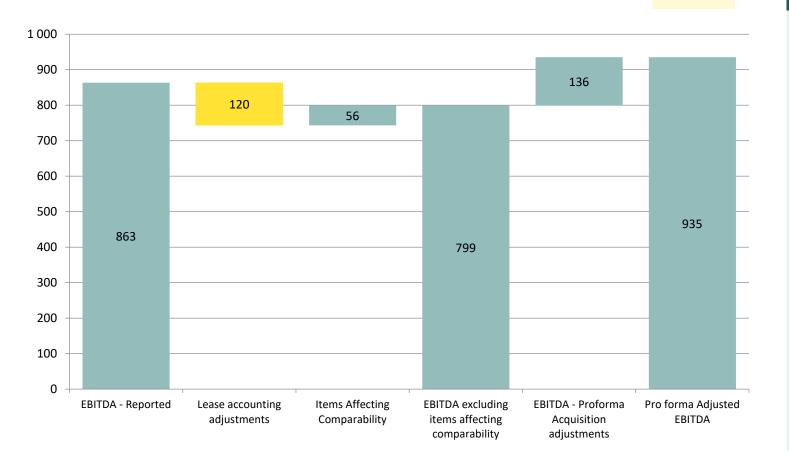


LTM Pro forma adjusted EBITDA





4.0x



Assemblin

COMMENTS

- Reported EBITDA adjusted to exclude the effect of implementing IFRS16
- Items affecting comparability comprising significant both positive and negative items in the quarter
- Acquisition adjustments reflects the full twelve-month estimated impact of M&A completed prior to 1 October 2021
- For this quarter we have included LTM revenue (SEK 11 193m) and LTM adjusted EBITA (SEK 826m) on a pro forma basis due to the significant quantum of acquisitions closed in the quarter



Cash flow and net debt

SEK m	LTM Q3 2021
Adjusted EBITDA	919
Lease accounting adjustments	-120
Change to NWC adj for non cash items	53
Net Capex, incl vehicle leasing capex	-86
Free Cash Flow	766
Cash conversion (FCF / Adj. EBITA)	109%
Consolidated net leverage	3,758
Pro forma Adjusted EBITDA	935
Consolidated Net Leverage Ratio	4.0x

COMMENTS

- LTM Q3-21 cash conversion (free cash flow over adjusted EBITA) is 109%
- Consolidated leverage increased from 3.1x to 4.0x due to funding large acquisitions, namely Fidelix and Tom Allen Senera





To conclude:

Continued increased profitability and growth in green technology and smart buildings

- Increased profitability and stable cash flow
- Strong order intake and record high order backlog
- Growth underpinned by successful acquisitions although impacted by run-off of unprofitable operations
- Continued high acquisition rate strategic acquisitions strengthening our capacity in BMS and green technology
- Favourable prospects in an improved market



Assemblin. So that life runs smoothly everyday.

We use air, energy and water to make buildings work and make people feel comfortable. That is our mission and our driving force in all our assignments – big and small.

Our vision is to create sustainable and smart installations, for people and by people.

